

Market Movement from 22th Jun 2020 to 27th Jun 2020

- NY July on notice for delivery. So very few July contract stand now. This week NY futures remained volatility to exit from July.
- NY December is now lead month and lost 31 points during the week. It traded in very small range between 59 and 60 cents per pound.
- 40% poor rating of US crop condition supported market sentiment.
- U.S. Export sales was better with China and Vietnam being the lead buyers. Other
 origins are silent it looks like China is going to fulfill phase one of trade deal.
- In India CCI has further reduced base price by 300 to 500 Rs per Candy during this
 week. Now Shankar-6 is being offered at 35,700 without discount. So, with bulk
 discount it is now very close to current market rate. CCI sold some small quantity
 in North India.
- Current arrival is good and Gujarat pressing daily enough quantity required by local mills.
- There was enough ground water available this year so, cotton sawing started early with good pace.
- All India cotton sowing till 26th of Jun was 71.692 lakh hectares against 27.082
 lakh hectares last year on the same time.
- Gujarat Cotton sowing reached to 11,66,800 hectares.
- All India daily arrivals remained between 60,000 to 70,000 bales.
- Daily arrivals in Gujarat was between 22,000 to 25,000 bales.
- Indian rupee remained strong between 75.64 to 76.02 against USD compared to last week.



Gujarat District wise Cotton Sowing

Rajkot	Kutch	323	Saurashtra	9,781
Rajkot	Kutch	323	Surendranagar	768
Banarsakantha 198 Porbandar 25 Patan 153 Junagadh 274 Mehsana 219 Amreli 3,091 Sabarkantha 88 Bhavnagar 1,677 Gandhinagar 144 Morbi 676 Aravali 32 Botad 1,045 Gir Somnath 113 113 Middle Gujarat 595 Devbhumi Dwarka 26 Ahmedabad 80 Anand 10 South Gujarat 135 Kheda 68 Surat 3 Aramada 19 19 Panchmahal 3 Narmada 19 10 10 Vadodara 198 Dang 0 0 Mahisagar 3 Navsari 0 0 Chota Udaipur 233 Valsad 0 0 Total 11,668 0 0 0 0 0 0 0 0 0 0 0 0 </td <td></td> <td></td> <td>Rajkot</td> <td>1,754</td>			Rajkot	1,754
Patan 153 Junagadh 274 Mehsana 219 Amreli 3,091 Sabarkantha 88 Bhavnagar 1,677 Gandhinagar 144 Morbi 676 Aravali 32 Botad 1,045 Gir Somnath 113 113 Middle Gujarat 595 Devbhumi Dwarka 26 Ahmedabad 80 80 Anand 10 South Gujarat 135 Kheda 68 Surat 3 Panchmahal 3 Narmada 19 Dahod 1 Bharuch 104 Vadodara 198 Dang 0 Mahisagar 3 Navsari 0 Chota Udaipur 233 Valsad 0 Total 11,668	North Gujarat	834	Jamnagar	331
Mehsana 219 Amreli 3,091 Sabarkantha 88 Bhavnagar 1,677 Gandhinagar 144 Morbi 676 Aravali 32 Botad 1,045 Gir Somnath 113 Middle Gujarat 595 Devbhumi Dwarka 26 Ahmedabad 80 Anand 10 South Gujarat 135 Kheda 68 Surat 3 Aramada 19 Panchmahal 3 Narmada 19 104 Vadodara 198 Dang 0 Mahisagar 3 Navsari 0 Chota Udaipur 233 Valsad 0 Total 11,668	Banarsakantha	198	Porbandar	25
Sabarkantha 88 Bhavnagar 1,677 Gandhinagar 144 Morbi 676 Aravali 32 Botad 1,045 Gir Somnath 113 Middle Gujarat 595 Devbhumi Dwarka 26 Ahmedabad 80 Anand 10 South Gujarat 135 Kheda 68 Surat 3 Narmada 19 Panchmahal 3 Narmada 19 104 Vadodara 198 Dang 0 Mahisagar 3 Navsari 0 Chota Udaipur 233 Valsad 0 Total 11,668	Patan	153	Junagadh	274
Gandhinagar 144 Morbi 676 Aravali 32 Botad 1,045 Gir Somnath 113 Middle Gujarat 595 Devbhumi Dwarka 26 Ahmedabad 80 Anand 10 South Gujarat 135 Kheda 68 Surat 3 3 Panchmahal 3 Narmada 19 Dahod 1 Bharuch 104 104 104 104 Vadodara 198 Dang 0 </td <td>Mehsana</td> <td>219</td> <td>Amreli</td> <td>3,091</td>	Mehsana	219	Amreli	3,091
Aravali 32 Botad 1,045 Gir Somnath 113 Middle Gujarat 595 Devbhumi Dwarka 26 Ahmedabad 80 Anand 10 South Gujarat 135 Kheda 68 Surat 3 3 Panchmahal 19 3 Panchmahal 19 104 Panchmahal 19 104 Panchmahal 104 104	Sabarkantha	88	Bhavnagar	1,677
Gir Somnath 113	Gandhinagar	144	Morbi	676
Middle Gujarat595Devbhumi Dwarka26Ahmedabad8010South Gujarat135Anand10South Gujarat3Kheda68Surat3Panchmahal3Narmada19Dahod1Bharuch104Vadodara198Dang0Mahisagar3Navsari0Chota Udaipur233Valsad0TOTAL11,668	Aravali	32	Botad	1,045
Ahmedabad 80 Anand 10 South Gujarat 135 Kheda 68 Surat 3 Panchmahal 3 Narmada 19 Dahod 1 Bharuch 104 Vadodara 198 Dang 0 Mahisagar 3 Navsari 0 Chota Udaipur 233 Valsad 0 Tapi 9 TOTAL 11,668			Gir Somnath	113
Anand 10 South Gujarat 135 Kheda 68 Surat 3 Panchmahal 3 Narmada 19 Dahod 1 Bharuch 104 Vadodara 198 Dang 0 Mahisagar 3 Navsari 0 Chota Udaipur 233 Valsad 0 Tapi 9 TOTAL 11,668	Middle Gujarat	595	Devbhumi Dwarka	26
Kheda 68 Surat 3 Panchmahal 3 Narmada 19 Dahod 1 Bharuch 104 Vadodara 198 Dang 0 Mahisagar 3 Navsari 0 Chota Udaipur 233 Valsad 0 Tapi 9 TOTAL 11,668	Ahmedabad	80		
Panchmahal 3 Narmada 19 Dahod 1 Bharuch 104 Vadodara 198 Dang 0 Mahisagar 3 Navsari 0 Chota Udaipur 233 Valsad 0 Tapi 9 TOTAL 11,668	Anand	10	South Gujarat	135
Dahod 1 Bharuch 104 Vadodara 198 Dang 0 Mahisagar 3 Navsari 0 Chota Udaipur 233 Valsad 0 Tapi 9 TOTAL 11,668	Kheda	68	Surat	3
Vadodara 198 Dang 0 Mahisagar 3 Navsari 0 Chota Udaipur 233 Valsad 0 Tapi 9 TOTAL 11,668	Panchmahal	3	Narmada	19
Mahisagar 3 Navsari 00 Chota Udaipur 233 Valsad 00 Tapi 99 TOTAL 11,668	Dahod	1	Bharuch	104
Chota Udaipur 233 Valsad Control Tapi 99 TOTAL 11,668	Vadodara	198	Dang	C
Tapi 9	Mahisagar	3	Navsari	C
TOTAL 11,668	Chota Udaipur	233	Valsad	C
***			Tapi	9
TOTAL (Last Year) 7,671	TOTAL			11,668
	TOTAL (Last Year)			7,671

www.gujcot.com



All India Cotton Sowing

	All India (Cotton Sowing	g	
	As on	26-06-2020		
CTATE		(Area in Lakh	Hectare)	
STATE	2020-2021	2019-2020	Ch	ange
Punjab	5.010	4.020	0.990	24.63%
Haryana	7.370	6.760	0.610	9.02%
Rajasthan	5.880	3.450	2.430	70.43%
North India	18.260	14.230	4.030	28.32%
Gujarat	11.670	5.060	6.610	130.63%
Maharashtra	23.772	0.194	23.578	12153.61%
Madhya Pradesh	5.200	3.010	2.190	72.76%
Central India	40.642	8.264	32.378	391.80%
Telangana	10.689	3.441	7.248	210.64%
Andra Pradesh	0.451	0.180	0.271	150.56%
Karnataka	1.420	0.543	0.877	161.51%
Tamil Nadu	0.048	0.031	0.017	54.84%
South Zone	12.608	4.195	8.413	200.55%
Orissa	0.182	0.122	0.060	49.18%
Others	0.000	0.271	-0.271	-100.00%
All India	71.692	27.082	44.610	164.72%



27-JUN-2020

US Export Sales

Global

US Weekly Export Sales

- Net UPLAND sales of 1,02,700 RB for 2019-2020 were up 5 percent from the previous week, but down 23 percent from the prior 4week average. Increases primarily for China (94,500 RB, including decreases of 1,300 RB), Turkey (4,100 RB), Vietnam (3,600 RB, including 1,500 RB switched from Hong Kong and decreases of 1,000 MT), Bangladesh (2,800 RB, including decreases of 400 RB), and Pakistan (1,500 RB, including decreases of 700 RB), were offset by reductions for Peru (2,200 RB), Hong Kong (1,500 RB), and Thailand (900 RB).
- For 2020-2021, net UPLAND sales of 67,900 RB reported for China (36,500 RB), Vietnam (33,400 RB), Peru (2,200 RB), and Bangladesh (400 RB), were offset by reductions for Turkey (4,100 RB) and Indonesia (600 RB).

Marketing Yea	r 2019-20
Upland Gross Sales	1,09,300
Cancellation	6,600
Net Upland Sales	1,02,700
PIMA Gross Sales	4,200
Cancellation	0
Net PIMA Sales	4,200
Total Gross Sales	1,13,500
Total Cancellation	6,600
Total Net Sales	1,06,900
Shipme	nts
UPLAND	3,16,100
PIMA	9,600
Total Shipment	3,25,700
Marketing Yea	ar 2020-21
Net Upland Sales	67,900
Net PIMA Sales	0
Total Net Sales	67,900

18-Jun-2020

- UPLAND Exports of 3,16,100 RB were down 9 percent from the previous week, but up 10 percent from the prior 4-week average. Exports were primarily to China (1,30,700 RB), Vietnam (59,400 RB), Turkey (38,400 RB), Pakistan (38,200 RB), and Bangladesh (9,200 RB).
- Net sales of PIMA totaling 4,200 RB were down 16 percent from the previous week and 12 percent from the prior 4-week average. Increases were primarily for India (1,100 RB), Thailand (900 RB), China (900 RB), Pakistan (600 RB), and Peru (500 RB).
- PIMA Exports of 9,600 RB were up 61 percent from the previous week and 58 percent from the prior 4-week average. The destinations were primarily to China (4,400 RB), India (2,200 RB), Bangladesh (900 RB), Peru (600 RB), and Honduras (400 RB).

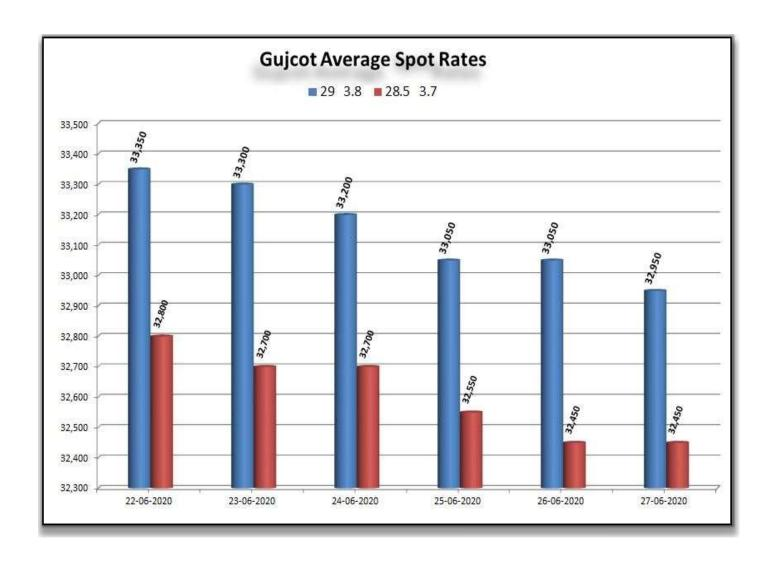


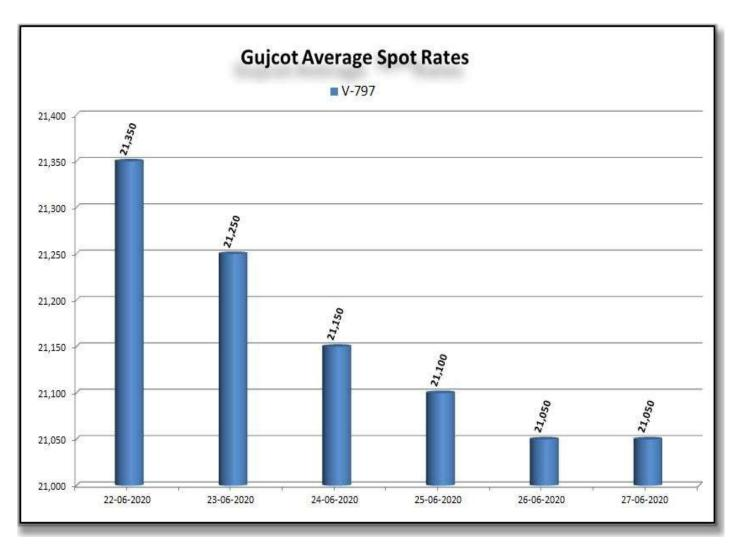
	Gujarat Spot Rate Weekly Changes								
	Staple		20.05.2020	27.05.2020	Change	Change (in Per.)			
Variety	Length		Mic. 20-06-2020	27-06-2020	w/w	w/w			
Shankar 6	29 mm	3.8	33,450	32,950	-500	-1.52%			
Shankar 6	28.5 mm	3.7	32,950	32,450	-500	-1.54%			
V-797	13 % Tras	h	21,450	21,050	-400	-1.90%			
MCX Spot Rate			16,020	15,820	-200	-1.26%			
USD-INR Exchan	ige		76.18	75.64	-0.54	-0.71%			

	Average Rate of Last week							
M- 2-1	Clark Land	D.4:-	Price	Range	A Of 6 Da			
Variety	Staple Length	Mic.	Low	High	Average Of 6 Days			
Shankar 6	29	3.8	32,950	33,350	33,150			
Shankar 6	28.5	3.7	32,450	32,800	32,608			
Shankar 6	28	3.6	No Quote	No Quote	No Quote			
Shankar 6	27	3.2	No Quote	No Quote	No Quote			
Shankar 6	26	3.0	No Quote	No Quote	No Quote			
V-797	13% Trash		21,050	21,350	21,158			
М	CX Spot Rate		15,820	15,960	15,887			
USD	Exchange Rate		75.64	76.02	75.72			

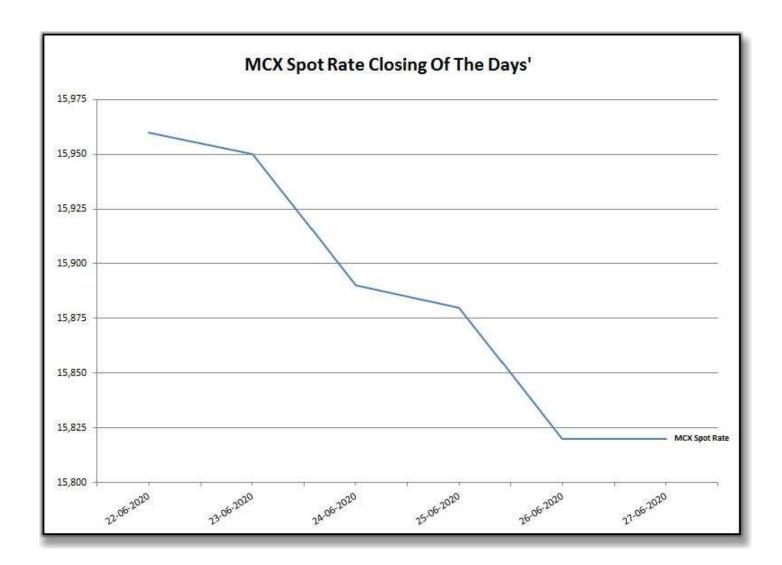
	Rate of Last Week							
Date	29 3.8	28.5 3.7	V-797	MCX Spot Rate	USD-INR Exchange			
22-06-2020	33,350	32,800	21,350	15,960	76.02			
23-06-2020	33,300	32,700	21,250	15,950	75.64			
24-06-2020	33,200	32,700	21,150	15,890	75.71			
25-06-2020	33,050	32,550	21,100	15,880	75.66			
26-06-2020	33,050	32,450	21,050	15,820	75.64			
27-06-2020	32,950	32,450	21,050	15,820	75.64			

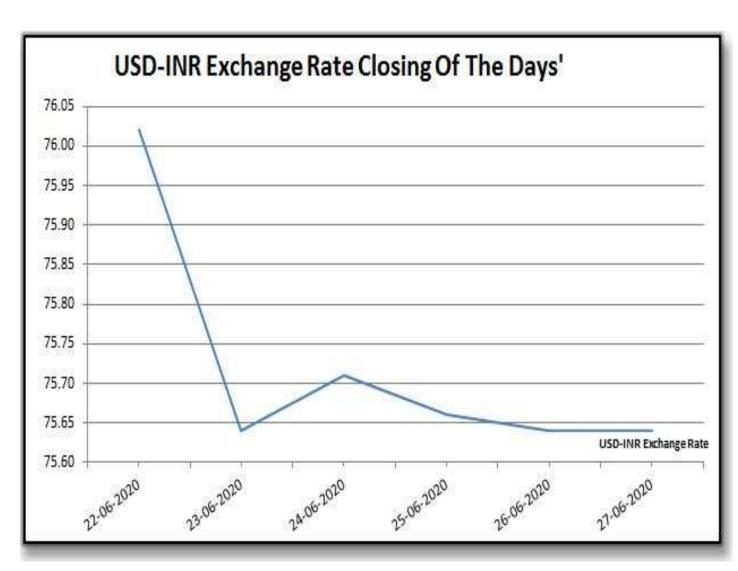






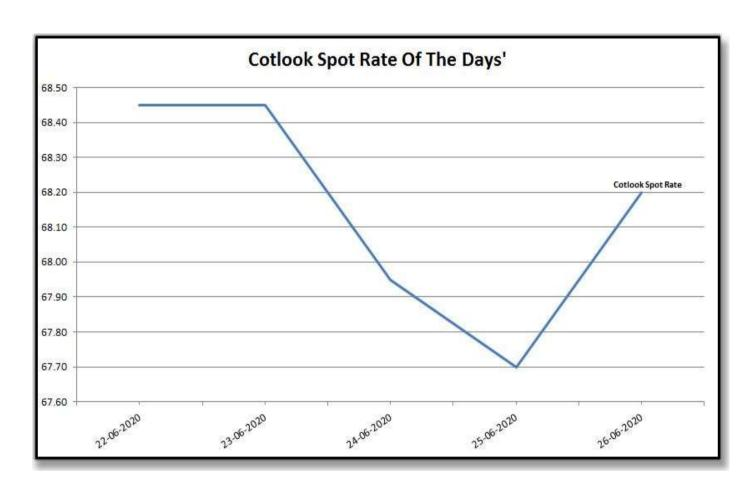


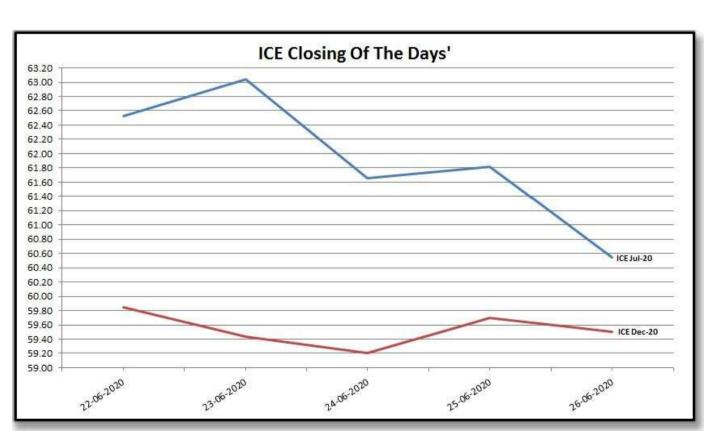






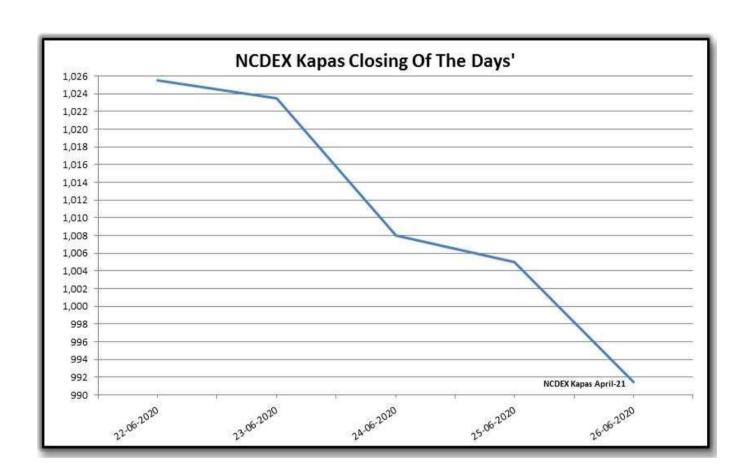
Foreign Indices						
Data	Cotlook	ICI	=			
Date	Spot Rate	Jul-20	Dec-20			
22-06-2020	68.45	62.52	59.85			
23-06-2020	68.45	63.04	59.44			
24-06-2020	67.95	61.66	59.21			
25-06-2020	67.70	61.81	59.70			
26-06-2020	68.20	60.55	59.50			

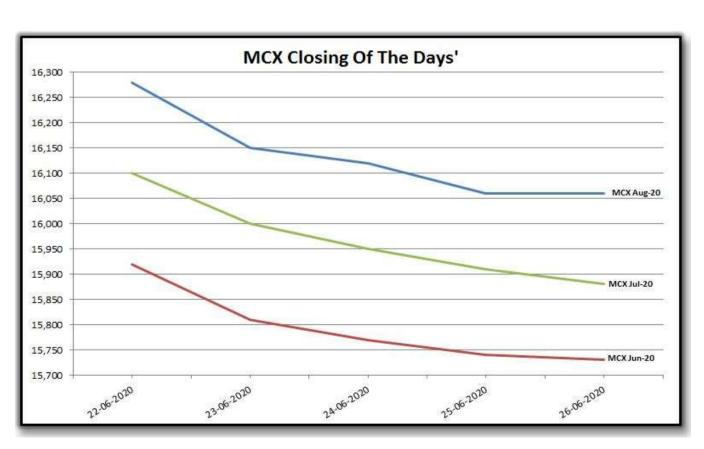






Indian Indices						
Data	NCDEX Kapas		МСХ			
Date	30-Apr-2021	Jun-20	Jul-20	Aug-20		
22-06-2020	1025.50	15,920	16,100	16,280		
23-06-2020	1023.50	15,810	16,000	16,150		
24-06-2020	1008.00	15,770	15,950	16,120		
25-06-2020	1005.00	15,740	15,910	16,060		
26-06-2020	991.50	15,730	15,880	16,060		

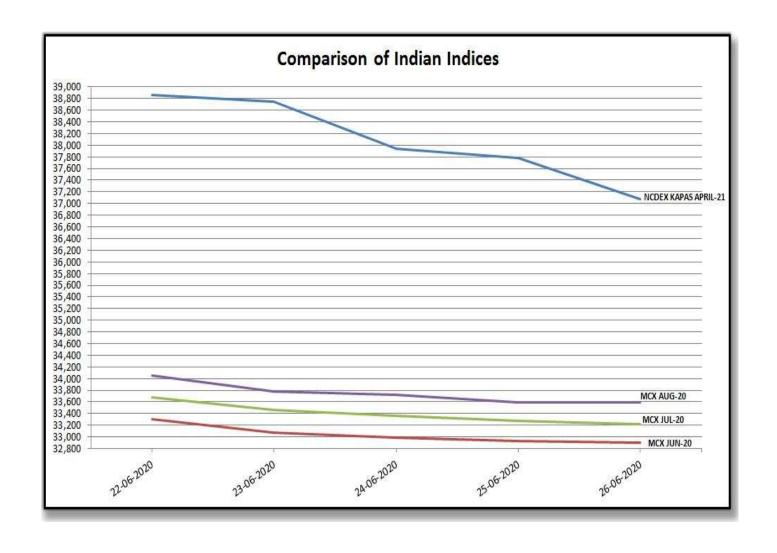






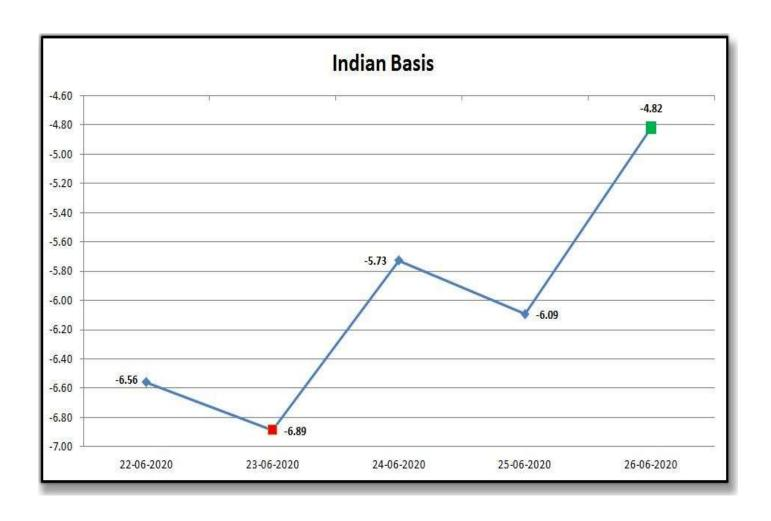
	Indian Indices in Candy Rate						
Data	NCDEX Kapas		MCX				
Date	April	Jun-20	Jul-20	Aug-20			
22-06-2020	38,855	33,300	33,676	34,053			
23-06-2020	38,750	33,070	33,467	33,781			
24-06-2020	37,939	32,986	33,363	33,718			
25-06-2020	37,783	32,923	33,279	33,593			
26-06-2020	37,077	32,902	33,216	33,593			

Remark :- For NCDEX Kapas we have taken seed rate 500/20 Kg to convert in Candy.





	Indian Basis						
DATE	29 MM	USD-INR	CENTS/LB	ICE JUL	BASIS		
22-06-2020	33,350	76.02	55.96	62.52	-6.56		
23-06-2020	33,300	75.64	56.15	63.04	-6.89		
24-06-2020	33,200	75.71	55.93	61.66	-5.73		
25-06-2020	33,050	75.66	55.72	61.81	-6.09		
26-06-2020	33,050	75.64	55.73	60.55	-4.82		





IN THE WEEK AHEAD

- Monday at 3:00 p.m. Central Crop Progress Report
- Tuesday at 11:00 a.m.Central Acreage Report
- Thursday at 7:30 a.m. Central Export Sales Report
- Thursday at 2:30 p.m. Central Cotton-On-Call
- *Delayed-Monday, July 6th at 2:30 p.m. Central Commitments of Traders

One stop solution for all cotton related reports and information.

Visit https://www.gujcot.com. It's updated every day in real time.

You can view

- Gujarat Daily Spot Rate at 5:30 pm and Historical Data
- Gujarat Latest Pressing Report and Historical Data
- Daily Weather Report
- Cotton Advisory Board Balance sheet and Area, Production, Yield reports from cotton season
 1991-1992 to 2017-2018 estimate available from Menu->Reports
- All Historical Gujcot Weekly Reports Menu->Reports
- All India Cotton Sowing data
- Gujarat Cotton Sowing District wise Report
- US Export Sales Report
- US Crop Progress Report
- China Cotton Auction Update
- International Cotton Indices and Spot Rates.
- USDA WASDE Report
- ICE Cotton On Call Report
- And All other National & International reports and upcoming events

Report Sponsors:

Click on Sponsor's Logo to visit Sponsor's Website







Report prepared by

Kalpesh Patel

Manager

Gujcot Trade Association